Destination BC PA LIFE

Discover, enjoy and share the evolving worlds of beverage alcohol



British Columbia
Liquor Distribution Branch
Service Plan Update
September 2005
2005/06 - 2007/08

Accountability Statement

The British Columbia Liquor Distribution Branch Service Plan Update 2005/06 - 2007/08 was prepared under my direction in accordance with the Budget Transparency and Accountability Act. I am accountable for the contents of the report, including the selection of performance measures and targets. All significant decisions, events and identified risks, as of August 2005, have been considered in preparing the report.

I am accountable for ensuring the Liquor Distribution Branch achieves its specific goals and objectives identified in this plan and for measuring and reporting actual performance.

Jay Chambers General Manager

Letter from the General Manager

Discover, enjoy and share

September 14, 2005

The Honourable John Les, Minister of Public Safety and Solicitor General:

On behalf of all of the employees of the Liquor Distribution Branch (LDB), I am pleased to present our service plan update for fiscal years 2005/06 to 2007/08.

This plan supports our mission to be a customer-focused, profitable retailer and wholesaler of beverage alcohol dedicated to innovation, exemplary service, helpful product knowledge and social responsibility.

Over the three years covered by this plan, the LDB estimates it will generate \$2.4 billion net income to government.

Our performance targets are ambitious in many areas. However, I believe they are attainable with the continued dedication, commitment and support of all of our employees and industry stakeholders.

We recognize the importance of our industry stakeholders and wholesale customers. We look forward to working with them to increase customer choice and convenience, while continuing to protect government revenues and ensure socially responsible liquor service.

This plan has been prepared in accordance with the Budget Transparency and Accountability Act and is consistent with government's priorities and overall strategic plan.

All significant assumptions, policy decisions, and identified risks as of August 2005 have been considered. I am responsible to the Solicitor General for ensuring the LDB achieves the specific objectives identified and for measuring and reporting actual results.

Jay Chambers General Manager







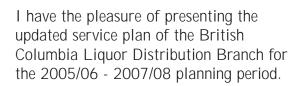
Discover, enjoy and share the evolving worlds of beverage alcohol. Discover, enjoy and share



September 14, 2005

The Honourable Iona Campagnolo Lieutenant-Governor of the Province of British Columbia

May It Please Your Honour:



Sincerely,

John Les Minister of Public Safety and Solictor General



Contents

Discover, enjoy and share







Organization Overview	4
Role of the Liquor Distribution Branch	
Business of the Liquor Distribution Branch	
·	
Strategic Context	
Vision	
Mission	
Values	
Planning Context and Key Strategic Issues	
The Changing Retail Environment	
LDB as a Wholesaler	
LDB as a Retailer	
LDB as a Distributor	
Employees	
Technology	
Public Safety and Social Responsibility	
British Columbia Wine Industry	
2010 Willer Galiles	0
Risk Management	9
Strategic Direction	10
The Four Pillars Framework	
High Level Goals	
Objectives, Strategies and Performance Measures	11
Goal 1: Financial Performance	
Goal 2: Workplace Quality and Employee Excellence	
Goal 3: Customer Experience	
Goal 4: Business Effectiveness	
Goal 5: Public Safety and Social Responsibility	15
Performance Measure Descriptions	16
Benchmarking	
Alignment with Government's Strategic Plan	18
Summary Financial Outlook	19
Changes from Last Vear's Service Plan	20

Organization Overview

Discover, enjoy and share

Role of the Liquor Distribution Branch

In British Columbia, the Liquor Distribution Branch (LDB) under the authority of the Liquor Distribution Act, has the sole right to purchase beverage alcohol, both in and out of British Columbia, in accordance with the Importation of Intoxicating Liquors Act (Canada).

Reporting to the Minister of Public Safety and Solicitor General, the LDB is responsible for the importation, distribution, wholesaling and retailing of beverage alcohol in British Columbia and operates government liquor stores and distribution centres in the province. The LDB is also responsible for the appointment of private retail agency stores*.

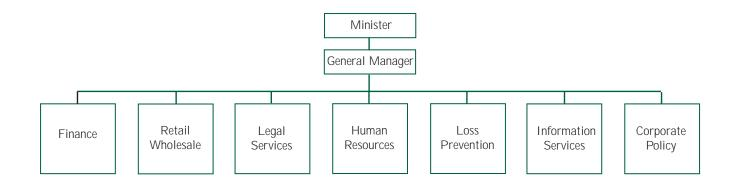
The Liquor Distribution Act specifies that the minister must appoint a general manager and that the general manager is responsible for administering the Act, including the general control, management

and supervision of liquor stores, subject to the orders, directions and supervision of the minister.

The Act further clarifies the powers of the general manager and delineates the administration of the LDB and the operation of its liquor stores. The LDB follows the Crown Agencies Secretariat guidelines for service plans and annual reports, and is reported out in public accounts in a manner similar to a commercial crown corporation, on a modified equity basis.

Another branch within the Ministry of Public Safety and Solicitor General, the Liquor Control and Licensing Branch (LCLB), enforces the Liquor Control and Licensing Act. The LCLB is responsible for the licensing, monitoring and enforcement of the Act and regulations related to private liquor stores, restaurants, pubs, and manufacturers.

*Agency stores refer to rural agency stores, consignment agency stores, independent wine stores, winery agency stores and tourist wine shops.



Organization Overview

Discover, enjoy and share

Business of the Liquor Distribution Branch

With a workforce of approximately 3,500 full and part-time employees, the LDB operates, as of August, 2005:

- 211 government liquor stores throughout the province;
- two distribution centres, one in Vancouver and one in Kamloops; and
- a head office facility in Vancouver.

The LDB issues appointments or authorizations and enters into contracts with the private sector for the operation of private retail outlets, such as licensee retail stores, rural agency stores, beverage alcohol manufacturer stores, independent wine stores and duty-free stores. These authorizations and agreements are in addition to any licensing terms that may be in place with the LCLB.

As of August 2005, private sector retail establishments included:

- 559 licensee retail stores (LRSs);
- 230 rural agency stores (RASs);
- 126 on-site manufacturer stores (wineries, breweries and distilleries with retail shops);
- 25 off-site manufacturer stores (land-based wineries with off-site appointments, e.g. VQA wines);
- 12 independent wine stores; and
- 11 duty-free stores.

The LDB purchases beverage alcohol from around the world and from suppliers and manufacturers in British Columbia and other provinces. Licensed manufacturing sites in British Columbia include 122 wineries, 45 breweries and brew pubs, and six distilleries. The LDB buys products from more than 400 manufacturers.

Percentage of Gross \$ Sales by Product Category 2004/05



Percentage of Gross \$ Sales by Retail Channel 2004/05



BC Signature LIQUOR STORE



Strategic Context

Discover, enjoy and share







Vision

That our customers have the opportunity to discover, enjoy and share the evolving worlds of beverage alcohol.

Mission

To be a customer-focused, profitable retailer and wholesaler of beverage alcohol dedicated to innovation, exemplary service, helpful product knowledge and social responsibility.

Values

Exemplary Service

We take pride in the quality of our work. We strive for excellence in serving customers and co-workers.

Public Safety and Social Responsibility

We encourage and support the responsible use of beverage alcohol.

Integrity

We take responsibility and are fully accountable for our actions, decisions and behaviour. We are open, honest and fair.

Respect

We treat all individuals with fairness, dignity and respect.

Teamwork

We support one another to achieve corporate goals.

Innovation

We encourage our people to find innovative and creative ways to improve our business.



MARKET PLACE

Strategic Context

Discover, enjoy and share

Planning Context and Key Strategic Issues

The Liquor Distribution Branch (LDB) operates a provincewide retail and wholesale business within a public-private model.

The Changing Retail Environment

The beverage alcohol retailing environment in British Columbia has changed substantially over the past few years, moving to an expanded mixed retail model and introducing more choice into the consumer market. Licensee retail stores (LRSs) are now able to sell spirits, detach a store from its primary business, increase store size, and have added flexibility in regards to price and brand advertising. As of August, 2005, there were 559 LRSs, which is an increase of 269 over the past two years.

With the exception of small rural communities, government restricts retail liquor sales to stand-alone liquor stores. New eligibility criteria have been approved for rural agency stores (general grocery stores permitted to sell liquor in small rural communities that do not have a liquor store).

LDB as a Wholesaler

The LDB will improve services to its wholesale customers by working with them to provide greater efficiencies and build a closer business relationship.

The LDB's wholesale customers include: LRSs, rural agency stores, restaurants, pubs, lounges, private wine stores, and duty-free operators.

LDB as a Retailer

The LDB will continue to improve efficiencies and services to customers by offering an enhanced shopping experience, operation and administration improvements and store network consolidation.

LDB as a Distributor

The LDB is making changes to its distribution system that will increase productivity and improve services to wholesale customers and LDB retail stores.



joy Responsibly

Strategic Context

Discover, enjoy and share

Employees

The key to the successful implementation of this service plan is the dedication and commitment of LDB employees.

The LDB has a very low turnover rate, resulting in an experienced group of long-term employees. As these employees move closer to retirement, it is essential that the LDB has succession plans in place.

Technology

Technology has a major impact on the LDB's efficient and effective delivery of service to retail and wholesale customers. The LDB must continue to invest in upgrading and integrating its systems.

Public Safety and Social Responsibility

The LDB's role as a socially responsible retailer of beverage alcohol extends beyond addressing the requirements of current legislation.

The LDB plays an active role promoting the responsible use of beverage alcohol by supporting

a number of initiatives throughout the network of government liquor stores. This includes public awareness programs, the promotion of responsible consumption, training programs for LDB employees and in-store promotional activities in partnership with beverage alcohol suppliers.

The LDB is also working with other levels of government and stakeholder groups to develop and initiate programs designed to encourage the responsible use of beverage alcohol.

British Columbia Wine Industry

The LDB, through its retail stores, is committed to expanding the profile and sale of British Columbia wines. The LDB will continue to partner with the provincial wine industry in the development of programs that showcase B.C. wines.

2010 Olympic and Paralympic Winter Games

The LDB will be making plans to welcome visitors for the 2010 Winter Games. In the interim, the LDB has begun to support the marketing efforts of those beverage alcohol suppliers who have initiated specific Olympic related promotional programs.










Strategic Context

Discover, enjoy and share

Risk Management

Risk Factors and Sensitivities	Mitigating Strategy
Liquor is a discretionary consumer product and an unexpected downturn in the economy would negatively affect LDB sales projections.	The LDB will carefully monitor sales and will make necessary adjustments to operating expenses in order to achieve net income targets.
Liquor sales are negatively impacted by poor weather, particularly in the summer.	The LDB will carefully monitor sales and will make necessary adjustments to operating expenses in order to achieve net income targets.
Liquor is a high-value product and is susceptible to illicit activity such as cross-border smuggling and theft.	The LDB will work with appropriate provincial and federal enforcement agencies to identify and address illicit activity.
Shifts in sales from LDB stores to private stores increase the cost of discounts applied to private store purchases.	The LDB will carefully monitor discount costs and will make necessary adjustments to operating expenses if discount costs are negatively impacting the net income forecasts.











The Four Pillars Framework

The Liquor Distribution Branch has organized its strategic priorities and key objectives around the concept of four pillars. Overarching these four pillars is the financial performance goal, and supporting them are the LDB's dedicated employees.

High Level Goals

The five high level goals are:

Goal 1: Financial Performance

Maximize net income within the policy guidelines established by government

Goal 2: Workplace Quality and Employee Excellence

Build a customer-focused, high performance work environment that results in greater employee involvement, development, innovation and creativity

Goal 3: Customer Experience

Set the standard for excellence in the retailing of beverage alcohol

Goal 4: Business Effectiveness

Improve operating efficiencies and maximize wholesale customer satisfaction in a climate of continuous change in a public-private model

Goal 5: Public Safety and Social Responsibility

Encourage the responsible use of beverage alcohol





Objectives, Strategies & Performance Measures

Discover, enjoy and share

Goal 1: Financial Performance

Maximize net income within the policy guidelines established by government.

OBJECTIVES

1. Achieve or exceed net income targets

STRATEGIES

1. Grow sales and achieve operating efficiencies

PERFORMANCE MEASURES	ACTUAL	TARGETS			
In millions \$	Fiscal 2004-05	Fiscal 2005-06	Fiscal 2006-07	Fiscal 2007-08	
Total sales*	2,148.4	2,241.3	2,291.8	2,343.7	
Gross margin	1,008.5	1,020.8	1,040.2	1,060.2	
Operating expenses	240.0	244.7	249.6	254.7	
Net income	778.6	779.1	793.6	808.5	
Total LDB expenses as a percentage of total LDB sales	11.2	10.9	10.9	10.9	

^{*}sales targets increase from January 2005 Service Plan as a result of year-to-date trends







Objectives, Strategies & Performance Measures

Discover, enjoy and share

Goal 2: Workplace Quality and Employee Excellence

Build a customer-focused, high performance work environment that results in greater employee involvement, development, innovation and creativity.

OBJECTIVES

1. Continue to develop a customer-focused workforce that is knowledgeable, skilled, motivated, and enthusiastic

- 1. Enhance staff skills through management development and employee training programs
- 2. Employ a competency-based recruitment process
- 3. Develop succession plans for key positions
- 4. Provide a safe, healthy and harassment-free workplace
- 5. Promote a retail-oriented culture through an enhanced performance management and recognition process

PERFORMANCE MEASURES	ACTUAL	TARGETS		
	Fiscal 2004-05	Fiscal 2005-06	Fiscal 2006-07	Fiscal 2007-08
Employee satisfaction and engagement (Survey completed July 2005)	N/A	90%	90%	90%





B.C.'s BEST



Objectives, Strategies & Performance Measures

Discover, enjoy and share

Goal 3: Customer Experience

Set the standard for excellence in the retailing of beverage alcohol.

OBJECTIVES

1. Enhance the shopping experience for LDB retail customers

- 1. Revitalize the store network
- 2. Provide enhanced customer services
- 3. Improve customer access to British Columbia VQA wines

PERFORMANCE MEASURES	ACTUAL	TARGETS		
	Fiscal 2004-05	Fiscal 2005-06	Fiscal 2006-07	Fiscal 2007-08
Total number of additional signature stores	3	11	8	6
Average retail customer transaction value	\$26.70*	\$26.80	\$27.60	\$28.40
Increased dollar sales of VQA wines through LDB retail stores	5%	+20%	+20%	+20%
Retail customer satisfaction	89%	90%	90%	90%

^{*}Actual result is higher than January 2005 Service Plan projection of \$26.00



Objectives, Strategies & Performance Measures

Discover, enjoy and share

Goal 4: Business Effectiveness

Improve operating efficiencies and maximize wholesale customer satisfaction in a climate of continuous change in a public-private model.

OBJECTIVES

- 1. Increase wholesale customer satisfaction
- 2. Improve cost efficiencies

- 1. Increase the use of available and emerging technology
- 2. Maximize the potential efficiencies available through improved distribution operations
- 3. Provide enhanced wholesale customer services

PERFORMANCE MEASURES	ACTUAL	TARGETS		
	Fiscal 2004-05	Fiscal 2005-06	Fiscal 2006-07	Fiscal 2007-08
Wholesale customer satisfaction	84%	90%	90%	90%
Distribution centre accuracy rate	98.5%	99.0%	99.5%	100%
Distribution centre labour cost per case shipped	\$1.66	\$1.59	\$1.51	\$1.45
Number of LRSs receiving direct shipment	97	200	TBD	TBD
LDB stores operating costs as a percentage of sales	11.4%	10.9%	10.9%	10.9%
LDB store sales per square foot	\$1,309	\$1,443	\$1,489	\$1,534

Objectives, Strategies & Performance Measures

Discover, enjoy and share

Goal 5: Public Safety and Social Responsibility

Encourage the responsible use of beverage alcohol.

OBJECTIVES

- 1. No sales to minors or intoxicated persons
- 2. Increased awareness and promotion of the responsible use of beverage alcohol

- 1. Increased staff education and enforcement of 2-ID program requirements
- 2. Develop co-operative programs with beverage alcohol suppliers and other stakeholders

PERFORMANCE MEASURES	ACTUAL	TARGETS		
	Fiscal 2004-05	Fiscal 2005-06	Fiscal 2006-07	Fiscal 2007-08
Staff compliance with 2-ID checking policy	82%	100%	100%	100%
Customer awareness and support of LDB's social responsibility programs	70%*	90%	90%	90%
Implementation of co-operative responsible-use beverage alcohol programs	3	4	4	4

^{*}Actual result is lower than January 2005 Service Plan projection of 85%



Performance Measure Descriptions

Discover, enjoy and share

Goal 1 - Financial Performance

Total Sales – Total gross dollar sales of beverage alcohol.

Gross Margin – Gross provincial dollar sales less discounts and cost of goods sold.

Operating Expenses – Total LDB operating expenses.

Net Income – Net income is the contribution made to government by the LDB. Net income is reported in accordance with generally accepted accounting principles.

Total LDB expenses as a percentage of total LDB sales – Operating expenses divided by total sales.

Total sales, gross margin and operating expenses are key drivers in achieving the LDB's net income targets.

Goal 2 – Workplace Quality and Employee Excellence

Employee satisfaction and engagement – The degree to which LDB employees feel satisfied with the work environment and involved with the corporate vision and mission. This will be evaluated by an employee survey. Employee performance is directly related to satisfaction of the work environment and commitment to the organization's vision/mission.

Goal 3 - Customer Experience

Total number of additional signature stores –

A signature store is a larger store that offers an expanded product selection in an enhanced shopping environment. New signature stores will normally result in a consolidation of two or more smaller stores. Consolidating smaller stores into signature stores is a key strategy to deliver enhanced customer service within the mixed public-private retail model.

Average retail customer transaction value –

Gross LDB store sales to retail customers divided by the number of retail customer transactions. This measure is an indicator of the LDB's success in improving the customer's retail shopping experience.

Increased dollar sales of VQA wines sold in

LDB stores – The percentage change in LDB store gross dollar sales of British Columbia VQA wines from one fiscal year to the next. This measure is an indicator of the LDB's success in improving the customer shopping experience for quality British Columbia wines.

Retail customer satisfaction – Retail customer satisfaction with LDB store service as determined through consumer surveys. This measure is an indicator of the LDB's efforts to improve service to retail customers and will identify key opportunities for improvement.

Goal 4 - Business Effectiveness

Wholesale customer satisfaction – The level of wholesale customer satisfaction with LDB service as determined by customer surveys. This measure is an indicator of the LDB's efforts to improve service to wholesale customers and will identify key opportunities for improvement. The LDB's wholesale business is becoming increasingly important due to the expansion of the private retail network.

Distribution centre accuracy rate – Accuracy percentage as measured by number of cases shipped from the LDB distribution centres, versus the number of cases identified as incorrect by LDB stores. This measure is an indicator of the LDB supply chain effectiveness in ensuring that LDB store orders are accurately filled.

Distribution centre labour cost per case shipped – Total distribution centre labour expenses divided by total distribution centre case shipments. This measure is an indicator of distribution centre labour productivity.



BC LIQUOR STORE

Performance Measure Descriptions

Discover, enjoy and share

.....Goal 4 - Business Effectiveness cont'd

Number of LRSs receiving direct shipments -

The number of licensee retail stores that receive direct shipment of their LDB orders. Increasing the number of LRSs that receive direct shipments improves wholesale customer service and increases LDB distribution system efficiency.

LDB store operating costs as a percentage of sales – LDB store operating costs divided by total LDB store gross sales dollars. Licensee store 100 is excluded from the calculation. This measure is an indicator of LDB store operating efficiency.

LDB store sales per square foot – Total LDB store gross sales divided by total store system square feet. This is one measure of LDB store operating efficiency. This measure includes licensee stores 100 and 231.

Goal 5 - Public Safety and Social Responsibility

Staff compliance with 2-ID checking policy – Compliance is measured by dividing the number of violations to the ID policy (two pieces of ID for anyone appearing to be under 25) by the number of times compliance is checked. The Liquor Control and Licensing Branch checks compliance through a mystery shoppers program. A high compliance percentage will ensure there are no sales to minors.

Customer awareness and support of LDB's social responsibility programs – The degree to which LDB store customers are aware of and support the LDB's social responsibility programs. This measure is determined by customer surveys.

Implementation of co-operative responsible beverage alcohol programs – The number of responsible beverage alcohol programs the LDB develops and implements in co-operation with suppliers and/or wholesale customers. Involving industry in responsible use programs will improve program effectiveness.

Benchmarking

The LDB is in the process of developing appropriate benchmarks to compare its performance with other organizations in similar or comparable businesses. Initially the LDB will focus on comparing itself with other Canadian liquor jurisdictions, as they have similar business models. Subsequently, the LDB will be reviewing private sector companies to identify appropriate processes, practices and critical success factors with which to benchmark.

The LDB is reviewing the following benchmarks; the appropriateness of these benchmarks will depend on the ability to obtain non-confidential, accurate information from the other jurisdictions.

Net government liquor revenue per capita -

This measure will show how the British Columbia liquor system compares to other provinces from the perspective of generating government revenue.

Government liquor store operating expenses as a percentage of sales –

This measure is an indicator of LDB store efficiency as compared to other provincial government stores.

Government liquor store sales per square foot – This is another indicator of the efficiency of the LDB's store system.

Distribution centre accuracy rate -

This measure is an indicator of the effectiveness of supplying stores and wholesale customers from distribution centres.

Alignment with Government's Strategic Plan

Discover, enjoy and sha





As with all branches and agencies of government, the LDB is aligned to support and implement the government's goals. The LDB estimates that it will generate \$2.4 billion in net income to government over the three years covered by this service plan. This revenue will assist government in achieving its goals to:

- 1. To make B.C. the best educated, most literate jurisdiction on the continent.
- 2. To lead the way in North America in healthy living and physical fitness.
- 3. To build the best system of support in Canada for persons with disabilities, special needs, children at risk and seniors.
- **4.** To lead the world in sustainable environmental management, with the best air and water quality, and the best fisheries management, bar none.
- **5**. To create more jobs per capita than anywhere else in Canada.

Summary Financial Outlook

Discover, enjoy and share

Summary Financial Outlook (in thousands \$)

	Actual 2003/04	Actual 2004/05	Budget 2005/06	Budget 2006/07	Budget 2007/08
Total sales	1,998,223	2,148,383	2,241,321	2,291,804	2,343,690
Commissions and discounts*	69,463	91,287	121,398	124,216	127,028
Cost of sales	992,225	1,048,602	1,099,152	1,127,367	1,156,425
Operating expenses	215,276	240,045	244,671	249,621	254,737
Other income	5,451	10,145	3,000	3,000	3,000
Net income	726,710	778,594	779,100	793,600	808,500
Capital requirements	1,265	9,808	30,322	27,000	12,000
FTEs	2,731	2,736	2,788	2,848	2,896

Key Forecast Assumptions

Forecast assumptions include sales increases of 4.3 per cent, 2.3 per cent, and 2.3 per cent over the next three years. Discount increases include a six per cent market share shift to private outlets in 2005/06.

Risk factors and mitigating strategies are detailed on page 9.

^{*}Increased commissions and discounts from January 2005 Service Plan reflect the growth of sales through private retailers

BC Signature LIQUOR STORE



Discover, enjoy and share

Changes from last year's plan

Key Changes from the 2004 - 2007 Service Plan

Each year the three-year Service Plan is reviewed and revised as necessary to align with the current environment. While the LDB's Vision, Mission and Values have remained constant from last year's Service Plan, changes were made in the following areas:

- An organizational chart was added to give readers a better understanding of the LDB's operational structure.
- **Goal 1 (Financial Performance)** Gross margin and total LDB expenses as a percentage of total LDB sales were added as measures to provide additional information on the LDB's financial performance.
- **Goal 3 (Customer Experience)** Average retail customer transaction value was added as an indicator of success in improving LDB customers' retail shopping experience.
- Goal 3 (Customer Experience) Increased dollar sales of VQA wines through LDB stores was added as a measure of the LDB's continued support of premium British Columbia wines.
- **Goal 4 (Business Effectiveness)** Wholesale customer satisfaction levels, distribution centre accuracy rates, and number of licensee retail stores receiving direct shipments from LDB warehouses were added to reflect an increased focus on the LDB's wholesale business.
- Goal 5 (Public Safety and Social Responsibility) Staff compliance with 2-ID policy was added as a measure to strengthen the LDB's efforts in promoting public safety.

Overall the LDB has reduced the number of measures included in this service plan in order to focus on those of greatest strategic importance. This is consistent with the direction being taken by other Ministries and Crown Corporations, and with the recommendations that have been made by the Auditor General.



Changes from the 2005/06 - 2007/08 Service Plan

Where applicable, significant changes in results are highlighted

